### Al<sup>3+</sup>- Ca<sup>2+</sup> INTERACTION IN PLANTS GROWING IN ACID SOILS: AL-PHYTOTOXICITY RESPONSE TO CALCAREOUS AMENDMENTS

C. Meriño-Gergichevich<sup>1</sup>, M. Alberdi<sup>2</sup>, A.G. Ivanov<sup>3</sup> and M. Reyes-Díaz<sup>2\*</sup>.

<sup>1</sup>Programa de Doctorado en Ciencias de Recursos Naturales, Universidad de La Frontera, Temuco, Chile. <sup>2</sup>Center of Plant- Soil Interaction and Natural Resources Biotechnology, Scientific and Technological Bioresource Nucleus (BIOREN), Universidad de La Frontera, Casilla 54-D, Temuco, Chile. <sup>3</sup>Department of Biology and the Biotron, University of Western Ontario, London, Ontario, N6A 5B7 Canada. \*Corresponding author: reyesm@ufro.cl

#### **ABSTRACT**

High aluminum (Al) concentrations as Al3+ represent an important growth and yield limiting factor for crops in acid soils (pH  $\leq$  5.5). The most recognized effect of Altoxicity in plants is observed in roots. However, damages in the upper parts (including stem, leaves and fruits) may also be present. In addition, Al-toxicity triggers an increase in reactive oxygen species (ROS), causing oxidative stress that can damage the roots and chloroplasts, decreasing normal functioning of photosynthetic parameters. Altoxicity may also increase or inhibit antioxidant activities, which are responsible to scavenge ROS. As result of the negative effects of toxic Al, root metabolic processes, such as water and nutrient absorption, are disturbed with a concomitant decrease in calcium (Ca) uptake. Ca plays a fundamental role in the amelioration of pH and Altoxicity through Al-Ca interactions improving physiological and biochemical processes in plants. Ca is a useful amendment for correcting these negative effects on crops growing in acid soils. This is an agronomic practice with alternatives, such as limestone or gypsum. There is little information about the interaction between amendments and Al-toxicity in physiological and biochemical processes in crops. Thus, the main objective of this review is to understand the interactions between Al3+ and Ca amendments and their effects on the physiology and biochemical responses in crops growing in acid soils.

Keywords: Acid soils, aluminum, amendments, calcium, gypsum.

#### INTRODUCTION

Andisols are acid soils developed from volcanic materials (Nanzyo *et al.*, 1993; Iamarino and Terribile, 2008). These soils comprise an acidity ranging from 4.5 to 5.5 (Samac and Tesfaye, 2003), a high organic matter (OM) content (Mora *et al.*, 2002; Takasu *et al.*, 2006a), low phosphorus (P) availability (Mora *et al.*,

2007) as well as low Ca, magnesium (Mg) and molybdenum (Mo) contents (Kleber and Jahn, 2007) and high levels of extractable Al and manganese (Mn) (Toma and Saigusa, 1997).

At pH  $\leq$  5.5, Al-toxicity is the main stress factor for plants (Poschenrieder *et al.*, 2008; Ryan and Delhaize, 2010),

which limits crop production (Jones and Kochian, 1997; Mora et al., 1999). Acidic conditions enhance the presence of trivalent cation (Al3+) (Lidon and Barreiro, 2002; Kochian et al., 2005), which is the most toxic of all Al species available to plants (Delhaize and Ryan, 1995; Hoshino et al., 2000). Al-toxicity results in alterations of the physiological and biochemical processes of plants and consequently their productivity (Kumar Roy et al., 1988; Mora et al., 2006). The decrease in root growth is one of the initial and most evident symptoms of Almicromolar toxicity at  $(\mu M)$ concentrations in plants (Rengel and Zhang, 2003), inducing reduced capacity for water and nutrient uptake. Upper organs may be also affected by Al phytotoxicity (Reich et al., 1994; Peixoto et al., 2002). At the cellular level, toxic Al triggers an overproduction of oxygen reactive species (ROS) in cells (Blokhina et al., 2003; Ma, 2005), which alters the functionality of the biomembranes favoring oxidative damage in plants (Boscolo et al., 2003; Guo et al., 2006). The scavenging of ROS in plants can be regulated by enzymatic and nonenzymatic antioxidant systems (Shao et al., 2008).

To overcome the limitations of Al phytotoxicity, Ca amendments are an agronomic practice commonly used to reduce acidity and Al-toxicity in acid soils (Toma and Saigusa 1997; Mora et al. 2002). Ca application to different crops is carried out by different economically viable options, such as lime and gypsum or phosphogypsum (PG) (Campbell et al., 2006; Takahashi et al., 2006a,b). They are often applied to soils to restore Ca and Mg availability for plants and adjust soil acidity (Carvalho and van Raij, 1997). There are many studies reporting the beneficial Ca effects in ameliorating Altoxicity in different crops growing in acid soils (Illera et al., 2004; Mora et al.,

2002) which resulted in an production increase of important commercial crops as soybean (*Glycine max*) (Caires *et al.*, 2006; Bachiega *et al.*, 2007), wheat (*Triticum aestivum*) (Caires *et al.*, 2002), coffee (*Coffea arabica*) (Hue, 2005), tomato (*Lycopersicon esculentum*) (Tuna *et al.*, 2007) and others.

Although the effects of different Ca amendments on the physical and chemical properties of acid soils are well documented, limited information is available about the effectiveness of calcareous amendments on plant physiological and biochemical processes such as water and nutrient uptake, photosynthesis and antioxidant systems. Therefore, the aim of this review is to summarize the effects of Al-toxicity in plants, the interactions between toxic Al and different Ca amendments and their on the physiological effects and biochemical responses in cultivated plants growing in acid soils.

## GENERAL CHARACTERISTICS OF ANDISOLS

#### Andisols and their properties

Andisols are typical soils developed from volcanic materials (Takahashi et al., 2007), covering from 110 to 124 million hectares around the world (Sparks, 2004). It has been established that Andisol distribution is not restricted to volcanic areas and/or volcanic parent material (Iamarino and Terribile, 2008). These soils generally possess excellent physical properties such as low bulk density (<0.90 Mg m<sup>-3</sup>), high permeability and high water-holding capacity (Takahashi et al., 2007; Iamarino and Terribile, 2008). These soils are unique in terms of their aggregate structure, with well-defined and stable intra- and inter-aggregate spaces. Therefore, they commonly have a relatively large specific surface area. Chemically, Andisols are characterized by high phosphate sorption capacity, acidity, Al and Mn toxicity (mainly nonallophanic Andisols), and are rich in cations such as silicon (Si), Al, iron (Fe), Ca, Mg, potassium (K) and sodium (Na) (Nanzyo *et al.*, 1993; Kameyama and Miyamoto, 2008).

#### Aluminum forms in acid soils

According to Kochian (1995), Al is the third most abundant element in the earth's crust, comprising about 7% of the total mass of the earth (Delhaize and Ryan, 1995; Zhang et al., 2007). Lidon and Barreiro (2002) reported that rocks contain from 0.45 to 10% Al. Yakimova et al. (2007) considered that Al is one of the most abundant toxic elements with the ability to contaminate soil, water and trophic chains. Nonetheless, the specific biological functions of Al for animals and plants are unknown, and so it is not regarded as an essential nutrient (Poschenrieder et al., 2008). Fortunately, in terms of agronomic activity, most Al is bound to insoluble forms such aluminosilicates and/or precipitated Al hydroxide sulfate (Takahashi et al., 2006a,b). Al is solubilized from silicates and oxides (not toxic forms) to Al<sup>3+</sup>, which is phytotoxic only under conditions of low pH (Delhaize and Ryan, 1995; Wang et al., 2006).

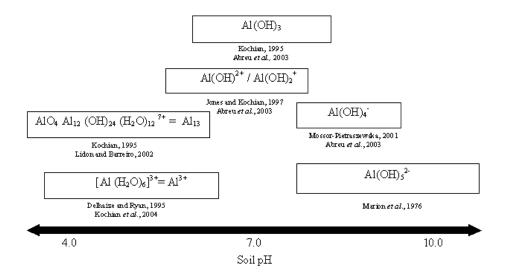
Numerous studies have reported that there are various Al forms in soils in monomer, polymer or solid phase, and that their concentration depends on the degree and duration of hydrolysis of the Al compounds (Delhaize and Ryan, 1995) (Figure 1). Rout *et al.* (2001) found a significant correlation between low pH and high concentrations of phytotoxic Al species, which is related to the reduction of exchangeable bases in the soil solution

(Mora *et al.*, 2006). Soil acidification is associated with inappropriate agricultural practices (Rengel, 1996), heavy winter precipitation that causes the loss of bases (Na<sup>+</sup>, K<sup>+</sup>, Ca<sup>2+</sup>, Mg<sup>2+</sup>) due to leaching (Mora *et al.*, 2006), use of ammoniacal fertilizer (urea) and nutrient uptake by plants (Mora *et al.*, 2006). Hede *et al.* (2001) reported that the mineralization of OM may also contribute to Al-toxicity, resulting in a hydrogen ions (H<sup>+</sup>) release to soil environment reducing its pH, which determine an increase of Al<sup>3+</sup> release.

## Detrimental effects of aluminum on plants

In the case of acid soils such as Andisols, a major stressful condition for plants and hence a constraint on agricultural production is Al-toxicity (Ma *et al.*, 2002; Langer *et al.*, 2009; Ryan and Delhaize, 2010), which occurs in approximately 40% of the planet's arable soils (Mossor-Pietraszewska, 2001).

Concentration dependence of Altoxicity has been studied in various crops. Although Al concentrations in the nutrient solutions are within the micromolar range (25-1,600 µM), they are sufficient to induce morphological and physiological damage in some crops, and even more significant changes in seedlings (Rengel, 1996). Many plants have no more than 0.2 mg Al g<sup>-1</sup> dry weight (DW) in their leaves, because the translocation of Al to the upper parts of the plant is very slow. However, plants such, as tea (Camellia sinensis), may contain up to 30 mg Al g<sup>-1</sup> DWin adult leaves (Mossor-Pietraszewska, 2001; Han et al., 2007). Consequently, the tea plant is one of the 400 species classified as an accumulator of toxic metals in its tissues. Among others, rye (Secale cereale), cranberries (Vaccinium spp.) and some members of



**Figure 1.** Monomeric and polymeric forms of Al and pH of soil according to various authors. When pH is lower than 5.5 soluble forms available for plants are predominant. Al<sup>3+</sup> and  $[AlO_4 Al_{12} (OH)_{24} (H_2O)_{12}^{7+}] (Al_{13})$ , Al species are the most toxic to plants.

the *Proteaceae* family have also been described as effective accumulators of toxic metals (Bakker *et al.*, 2000).

There are several studies demonstrating that metabolic and morphological damages exerted by toxic Al species in plants and animals are often expressed by a dramatic decrease in productivity (Hoshino et al., 2000). For example, Wang et al. (2006) reported that there was more than USD 600 million in estimated Al-toxicity-related losses in the agricultural sector in Australia in the first years of the 21st century (with a large area of acid soils with a high content of toxic Al). Mora et al. (2006) measured the effect of Al3+ on forage production and animal metabolism and reported that high concentrations of Al3+ correlates with a poor quality of pastures and higher risk of agricultural losses, including weight gain in livestock. In an earlier study, Chaney (1989) argued that 1,000 mg Al kg<sup>-1</sup> should be the maximum level in the animal diet, although no report is given

regarding time units. Many studies considered that Al-toxicity is an important stress factor for plants (Ma 2005; Poschenrieder et al., 2008), limiting plant growth, development and the subsequent performance of commercial crops (Rout et al., 2001; Wang et al., 2006) in various parts of the world with acidified soils (Rengel, 1996). It has been reported that Al inhibits the absorption of nutrients, especially Ca, Mg, Fe and Mo and less available P (Poschenrieder et al., 2008) as well as promotes Mn and H<sup>+</sup> toxicity (Wang et al., 2006). Rout et al. (2001) mentioned that Al-induced effects in leaves resemble P deficiencies. Some other studies also demonstrated that Al excess induced similar if not identical effects to those observed under Ca and Fe deficiencies in rice (Oryza sativa L.), sorghum (Sorghum bicolor) and wheat.

The first and most recognized effect of Al-toxicity in plants is the inhibition of the division and elongation of meristematic cells and thereby the reduction in root growth (Panda et al. 2003; Mora et al., 2006). Under Altoxicity, roots become thinner and darker in color resulting in lower efficiency for water and nutrient absorption; this effect is more pronounced in seedlings than in adult plants (Foy et al., 1978). Other effects include a decrease in cell respiration; a major interference with the enzymes involved in biosynthesis of cell wall polysaccharides which results in elevated rigidity of the cell wall (Wang et al., 2006).

In species susceptible to Al presence, symptoms of root damage have been linked to Al binding with carboxylic groups of pectins (Lidon and Barreiro, 2002), interruption in the synthesis of cellulose and/or accumulation of calose as well as mitosis inhibition in radical apices (Delhaize and Ryan, 1995) through blockage in DNA synthesis (Lidon and Barreiro, 2002). It has been reported that Al can induce programmed cell death in barley (*Hordeum vulgare*) roots after 8 hours of exposure to Al treatment (0.1-50 mM) due to the presence of ROS (Pan *et al.* 2001).

Despite the numerous reports on various effects of Al-toxicity in roots, and the fact that Al inhibits photosynthesis in many species (Lidon and Barreiro, 2002), there is a lack of detailed information about its effects on the structural integrity and functional performance of the photosynthetic apparatus (Poschenrieder *et al.*, 2008).

## CALCIUM AND ALUMINUM IN PLANTS AND THEIR INTERACTIONS

#### General role of calcium in plants

Ca plays a key role as an essential nutrient in plants (White and Broadley, 2003). It is related to its role as a regulator of growth and development (Hepler, 2005) and is indispensable in a number of metabolic functions/pathways (Plieth, 2005). As a divalent cation, Ca2+ plays a structural role in cell walls and cell membranes. It also participates in root and stem elongation (White and Brodley, 2003). Ryan et al. (1997) indicated that a high quantity of this mineral is present in the apoplast, where it maintains cell and tissue viability. Its fundamental role in the structure and rigidity of the cell wall has been recognized and studied since the nineteenth century (Silva et al., 2005; Shukry et al., 2007). Ca forms ionic and covalent bonds with carboxylates of pectins in the polysaccharide matrix of the cell wall, which is relevant for growth and texture of plants, fruits and mature vegetables (Poovaiah et al., 1988; Gilrov et al., 1993). Hepler (2005) discussed about antagonistic interaction between Ca<sup>2+</sup> and indol acetic acid (IAA), where this acid is a chelator of Ca and Mg, thus allowing cell division and cell elongation. However, many report providing clear evidence that the inhibition of cell elongation by Ca does not prevent to IAA from stimulating cell wall synthesis.

At cell membrane level, Ca<sup>2+</sup> interacts with phospholipids, stabilizing the lipid bilayer and the structural integrity of membranes, thus controlling membrane permeability through interactions between phospholipids and membrane protein (Poovaiah et al., 1988; Hepler, 2005). On the other hand, Ca<sup>2+</sup> plays a major role in extra- and intracellular signaling (Yocum, 2008). It regulates enzymatic activity (Cheng et al., 2002), as well as homeostasis in both the chloroplast and mitochondria-activating ATP kinases and produces electrochemical potential (Ryan et al., 1997). Ca is also involved as a second messenger in various signal transduction pathways in eukaryotic cells (Sanders et al., 2002; Silva et al., 2005), and is modulated at intracellular level in response to many signals such as hormones, light, mechanical disruption, abiotic and biotic stress (Cheng et al., 2002; Sanders et al., 2002). Ca<sup>2+</sup> is also involved in the photosynthetic process as an essential activator of the Mn redox chemistry that culminates in the release of O<sub>2</sub> from photosystem II (PSII) in water photolysis (Hommann, 2002; Yocum, 2008), a process that could be inhibited when substituted by other cations such as K<sup>+</sup>, rubidium (Rb<sup>+</sup>) and cesium (Cs<sup>+</sup>) (Ono et al. 2001). These results can be used to evaluate the role of Al in the photosynthetic apparatus. However, in an earlier study, Ca role in photosynthesis was evaluated by inducing Ca deficiency in sugar beet (*Beta vulgaris*) plants (Terry and Huston 1975). The authors reported that Ca deficiency had no effect on leaf uptake. carbon dioxide (CO<sub>2</sub>)photoreduction of ferricyanide or ATP formation via cyclic and non-cyclic electron transport in chloroplast and concluded that the Ca<sup>2+</sup> requirement for efficient functioning of photosynthesis is very minimal. According to Hommann (2002) and Yocum (2008), PSII contains a set of intrinsic proteins such as (PsbA, B, C, D, E, and F) that can be restored by Ca<sup>2+</sup> action.

## Physiological interactions of Ca-Al in plants

It is accepted that the first plant responses to Al<sup>3+</sup> damage appear in roots, resulting in a decrease in nutrient uptake (Wang *et al.*, 2006). Although Al-effects on roots have been intensively studied, the Al effects on leaf structure and functions of the photosynthetic machinery are poorly understood. In this way, some reports indicated that Al-induced leaf necrosis (Kumar Roy *et al.*, 1988; Zhang *et al.*, 2007), leaf yellowing (Foy, 1984), stunted leaf growth (Wang *et al.*, 2006) and late leaf maturity (Rout *et al.*, 2001) are effects of Al-toxicity. These changes were

accompanied by a reduction chlorophyll content (Wang et al., 2006) and photosynthesis rate (Reich et al., 1994) and abnormal chloroplast structure (Akaya and Takenaka, 2001; Peixoto et al., 2002). High Al/Ca ratios resulted in a reduced photosynthetic capacity and increased respiration in Scots pine (Pinus sylvestris) (Reich et al., 1994). In relation to photosynthetic efficiency (PE) of a unicellular green alga Euglena gracilis Z, Department of Plant (strain Physiology, University of Lund, Sweden), this process was reduced after short-term exposure (1h) to 15.0 mg Al (AlCl<sub>3</sub>) L<sup>-1</sup>, although in long-term (7 experiments, PE was partially recovered (Danilov and Ekelund 2002). Moreover, Al-toxicity also affected the transpiration rate by reducing stomatal aperture (Kumar Roy et al., 1988; Wang et al., 2006). Reyes-Díaz et al. (2009) reported photochemical and that photochemical parameters, such maximum quantum yield of PSII (Fv/Fm), effective quantum yield of PSII (ΦPSII), electron transport rate (ETR), and nonphotochemical quenching (NPQ), respectively, differentially decreased in three cultivars of highbush blueberry (Vaccinium corymbosum) growing in hydroponic solution, due to short-term Al treatments (100µM AlCl<sub>3</sub>).

The Ca-Al relation is strongly associated with growth and development in a wide variety of plants (Schaberg et al., 2006). This interaction has been related to the toxicity that Al exerts on plants, which is principally mediated by Ca<sup>2+</sup> deficiency. By contrast, its addition alleviates the toxic effects caused by Al<sup>3+</sup> (Rout et al., 2001; Rengel and Zhang, 2003). These interactions are the factors that must affect uptake and translocation in plants growing in acid soils (pH  $\leq$  5.5) (Mossor-Pietraszewska, 2001). It has also been shown that Al excess competes or inhibits Ca and/or Mg absorption capacity, which affects normal plant development (Watanabe and Osaki, 2002; Silva *et al.*, 2005). Thus, Al<sup>3+</sup> is a powerful inhibitor of Ca<sup>2+</sup> uptake in roots. According to Delhaize and Ryan (1995) and Kochian (1995), three mechanisms are proposed to explain Al-Ca interactions, as follows:

## Inhibition of Ca<sup>2+</sup> transport via symplasm by Al<sup>3+</sup>

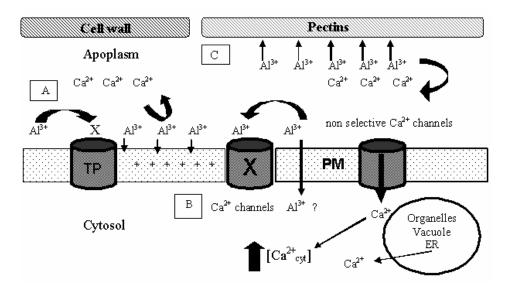
The surface charge of plasma membranes as well as the transmembrane potential can be modulated by Ca<sup>2+</sup> channel activity by affecting ion transport and other processes (Rengel and Zhang, 2003). Al<sup>3+</sup> is known to affect cell membrane structure and permeability by blocking the Ca<sup>2+</sup> channels (Ryan and Kochian, 1993; Plieth, 2005). Al<sup>3+</sup> may inhibit the influx of divalent cations as Ca<sup>2+</sup> into cells more than monovalent cations, but it stimulates the anion cell influxes. Binding of Al<sup>3+</sup> to cell membrane phospholipids and transport proteins, reduces the negative membrane surface charge, permitting the movement of anions and restricting that of cations (Huang et al., 1992) (Figure 2A). Thus, the alleviation of Al3+ toxicity through Ca2+ addition causes a reduction in the negative potential of the plasma membrane, leading to a drop in the electrostatic attraction of the toxic  $Al^{3+}$ cation (Kinraide, 1998). Therefore, it is proposed that high external Ca<sup>2+</sup> decreases the A1<sup>3+</sup> amount entering the cytoplasm in root cells (Babourina et al., 2005). Rengel (1992a) studied the mechanism of Al inhibition of net 45Ca2+ uptake by Amaranthys tricolor and concluded that Al ions affect net 45Ca2+ uptake by acting as a Ca<sup>2+</sup>-channel blocker (i.e. by binding to the verapamil-specific channel-receptor site) as well as by interfering with the action of the GTP proteins involved in the

regulation of transmembrane Ca<sup>2+</sup> fluxes. However, they found no effects of Al on the plasma membrane Ca<sup>2+</sup>-ATPase. Rengel (1992b) suggested that Al may disturb the symplasmic Ca<sup>2+</sup> homeostasis by altering the Ca<sup>2+</sup> flux pattern across the plasma membrane. The disturbance of transmembrane Ca<sup>2+</sup> fluxes may prevent an increase in cytosolic Ca<sup>2+</sup>. Huang et al. (1992) evaluated also the Ca<sup>2+</sup> transport mechanism in two wheat cultivars with contrasting tolerance to Al3+ at pH 4.5. In the sensitive cultivar, Al3+ induced an inhibition of Ca<sup>2+</sup> uptake, indicating that Al effects did not involve Al-Ca interactions in the cell wall. This suggested that Al inhibits Ca<sup>2+</sup> influx across the root cell membrane, through blockage of Ca<sup>2+</sup> channels (Figure 2A). Lindberg and Strid (1997) found that in wheat Al-sensitive cultivars, subjected to a concentration of 50 mM of Al (as AlCl<sub>3</sub>), different effects on the transmembrane electrical potential (hyperpolarizations and depolarizations) of root cells when Al was added and after the plants were removed from the Al treatment. Besides rapid changes in pH, K<sup>+</sup> and Ca<sup>2+</sup>-free cytosolic concentrations were evidenced.

# Disruption of $Ca^{2+}$ homeostasis in cytoplasm by $Al^{3+}$

Cytosolic Ca<sup>2+</sup> concentration in plant cells is approximately 100-200 mM, and is typical for all eukaryotes (Lecourieux, *et al.*, 2006), while in apoplastic fluid and some cellular organelles Ca<sup>2+</sup> concentration is 104 to 105 times more (Hepler, 2005).

Ca intake to cells through permeable ion channels in the plasma membrane (White and Broadley, 2003) is gated by voltage changes, stretch and ligands such as IP3, cADP-R, glutamate, G proteins, among others (Rengel and Zhang, 2003).



**Figure 2.** Three mechanisms of Ca-Al interactions at cellular level. (A) Inhibition of Ca<sup>2+</sup> transport via symplasm by Al<sup>3+</sup>, (B) Disruption of Ca<sup>2+</sup> homeostasis in cytoplasm by Al<sup>3+</sup> and (C) Ca<sup>2+</sup> displacement by Al<sup>3+</sup> from apoplasm. (ER) Endoplasmatic reticulum, (PM) plasma membrane, (TP) transport protein.

The cytosolic Ca<sup>2+</sup> plays an important role as a regulator of cell expansion and division (Jones et al., 1998) and it is known that its changes under controlled homeostasis permit cell viability (Bush, 1995). At very low external pH, the related control mechanisms cannot avoid a decrease in cytosolic pH; then the plant activates responses as an increase in Ca<sup>24</sup> free concentrations (Plieth, 2005). Under  $Al^{3+}$ acid conditions, exposure to generates a disturbance of homeostasis and cytoplasmic Ca2+ (Ma et al., 2002), which affects metabolic processes, such as cell division and elongation (Zhang and Rengel, 1999) (Figure 2B). Ma et al. (2002) correlated the increases of cytoplasmic Ca<sup>2+</sup> in rye root tip cells under two Al concentrations (50 and 100 mM AlCl<sub>3</sub>) with a slight increase in Ca<sup>2+</sup> at 50mM and 100 mM it produced a higher increase of cytoplasmic Ca<sup>2+</sup> (46%). The last value triggered an inhibition of root growth after two hours of Al exposure. These disruptions are

generally believed to be a primary trigger of Al-toxicity (Ma *et al.*, 2002). Other authors have indicated that this homeostasis disruption leads to an inhibition of Ca<sup>2+</sup>-dependent signal transduction, affecting cell division and cell elongation (Rengel, 1992a; Kochian, 1995; Jones *et al.*, 1998).

## Ca<sup>2+</sup> displacement by Al<sup>3+</sup> from apoplasm

The importance of Ca in the cell wall is due to its role in the interaction of Ca<sup>2+</sup>-pectate as a regulator of growth and antagonism with IAA (Hepler, 2005). Cell wall components and intercellular spaces are a critical site in the apoplast, as this is the first contact site of the roots with potentially toxic Al species in a soil solution (Ryan *et al.*, 1997; Rengel and Zhang, 2003). In plants growing in acid soils, Al<sup>3+</sup> reacts with these cell wall components in roots (Rengel, 1996), particularly with Ca-pectate (Blamey *et* 

al., 1997), where Al<sup>3+</sup> binds to carboxyl groups (Poschenrieder *et al.*, 2008). Ma *et al.* (2007) mentioned that almost 85-99% of total Al corresponds to apoplastic content, and Ca<sup>2+</sup> is displaced from negative binding sites by Al<sup>3+</sup> in the apoplasm (Kinraide, 1998), because Al<sup>3+</sup> binds more strongly than Ca<sup>2+</sup> to pectin, a major constituent of cell walls (Rengel and Zhang, 2003) (Figure 2C).

#### **Biochemical Ca-Al interaction in plants**

Under normal conditions, the physiological processes in higher plants produce relatively small amounts of ROS through the successive reduction of O<sub>2</sub> to H<sub>2</sub>O (Scandalios, 2002; Khan et al., 2007). The term ROS includes free radicals as superoxide anion (\*O<sub>2</sub>-) and hydroxil (\*OH), and molecules such as  $H_2O_2$ , singlet oxygen ( ${}^1O_2$ ) and ozone (O<sub>3</sub>) (Guo et al., 2004; Khan et al., 2007), which are a constant threat produced by photosynthetic organisms (Mittler et al., 2004; Kochian et al., 2005). The main sources of ROS in plants are organelles with a highly oxidizing metabolic activity or with an intense rate of electron flow such as chloroplasts, mitochondria and peroxisomes (Yamamoto et al., 2002; Mittler et al., 2004).

Various biotic or abiotic environmental stresses induce an increase in the ROS production (Fover and Noctor, 2005) in plants, which can cause oxidative damage in different biomolecules such as lipids, proteins and nucleic acids (Guo et al., 2004; 2006). Heavy metals are an important factor in the increased ROS production and oxidative stress in plants (Tamás et al., 2005). The higher Al<sup>3+</sup>toxicity in acid soils, such as Andisols (Ma, 2005), triggers enhanced ROS production in plant cells accompanied by a strong correlation with oxidative stress in plants (Ma et al., 2007). Although Al itself is not a transition metal and can not catalyze redox reactions, it probably has a prooxidant function through \*O2 formation (Yamamoto *et al.*, 2003; Tamás *et al.*, 2005). Thus, prolonged exposure to Al may be accompanied by enhanced peroxidation of phospholipids, membrane proteins and oxidative damage in all plant systems leading to cell death (Pan *et al.*, 2001; Panda *et al.*, 2003).

The oxidative damage triggered by Al<sup>3+</sup> can also induce ion loss, protein hydrolysis and even DNA strand breakage (Guo et al. 2006). Meriga et al. (2004) reported that the primary target of an Alinduced increase in ROS is membranes, causing increased peroxidation of phospholipids and protein (Šimonovičová et al., 2004). trivalent ion can induce death in root tip cells in Al-sensitive maize cultivars by increasing the amount of ROS and protein oxidation (Boscolo et al., 2003). In Yamamoto et al. (2002) addition, suggested that Al affects mitochondrial activity, thereby inhibiting cell growth.

A number of studies have reported that in parallel to increased ROS levels, Al stress also induces an increase in the antioxidant activity to reverse deteriorating effects of these toxic species and increase the tolerance of plants to Al stress (Guo et al., 2006; Khan et al., 2007). For example, an enhancement of antioxidant activities was reported in roots of intact plants and cultured cells of C. sinensis subjected to Al treatments (Ghanati et al. 2005). Similarly, the antioxidant activities in root cells were stimulated in barley plants subjected to pH 4.0 and 100 µM Al (AlCl<sub>3</sub>) (Guo et al., 2004). Okamoto et al. (2001) also reported that tolerance of photosynthetic organisms is mainly related to defense systems rather than prevention of oxidative damage. ROS scavenging and elimination in plants is regulated by nonenzymatic and enzymatic antioxidant

which highly systems, are compartmentalized (Shao et al., 2008). The enzymatic antioxidant set includes enzymes such as superoxide dismutase (SOD), catalase (CAT), ascorbate peroxidase (APX) and glutathione reductase (GR), among others (Ma et al., 2007). Various molecular compounds have also been reported to play effective (non-enzymatic) antioxidant functions: ascorbate and glutathione in hydrophilic conditions (Shao et al., 2008), αtocopherol (Foyer and Noctor, 2005), vitamins C and E (Huang et al., 2005), βand carotene (Stahl Sies, 2003), (poly)phenols (Prior et al., 2005) salicylic acids (SA) and flavonoids (Mittler et al., 2004) including compounds such as isoflavones. flavones. flavonones. anthocyanins and catechins (Prior et. al., 2005).

Ca<sup>2+</sup> may also be involved in plant tolerance to different stresses by regulating antioxidant metabolism (Jiang and Huang, 2001). Ca<sup>2+</sup> and Ca<sup>2+</sup>-binding proteins such as calmodulin are involved in signaling events associated with ROS sensing through the activation of G and the activation proteins phospholipids signaling, which results in the accumulation of phosphatidic acid and Noctor, (Fover 2005). localization of ROS signals in specific cell sites may be similar to that of Ca<sup>2+</sup> signals in response to many stimuli (Mittler et al., 2004). A cross-talk between Ca<sup>2+</sup> and ROS originating from cell membranebound-NADPH oxidase is also involved in abscisic acid ABA-dependent signal transduction, inducing an effective antioxidant defense and enhancement of antioxidant enzyme as SOD, CAT, APX and GR activities (Jiang and Huang, 2001).

As mentioned above, the amelioration of Al-toxicity has been related to the use of cations such as Ca and Mg (Guo *et al.*, 2004), but the information related to Al-

Ca interaction and their effect on antioxidant activity in plants is scarce. In this context, Guo et al. (2006) found that Ca has a stimulating effect and increases the antioxidant enzymatic activity of SOD, POD and CAT in barley exposed to Al (100 µM). Furthermore, short-term Altoxicity at high Al concentration (5mM) was mitigated by Ca and Mg by stimulating antioxidant enzyme activities in Japanese cedar needles (Cryptomeria japonica) (Takami et al. 2005). It is suggested that Ca/Al ratio also correlates with a SOD and CAT activity increase either with short-term or long-term treatment. Indeed, the application of lime (Calcitic) and P enhanced the antioxidant enzymes (POD and APX), improving the nutrition, thus, increasing the dry matter and yield of white clover growing in Andisols (Mora et al., 2008). External Ca addition to two grass species, tall fescue (Festuca arundinacea) and Kentucky bluegrass (Poa pratensis), growing in nutrient solution increased also the activity of CAT, APX and GR, reduced lipid peroxidation and raised the relative water content (RWC) and chlorophyll (Chl) content (Jiang and Huang, 2001). Additionally, external Ca2+ treatment (CaCl<sub>2</sub>) allowed maize seedlings to keep relatively higher activities of antioxidant enzymes SOD, CAT and APX and lower levels of lipid peroxidation compared with Ca<sup>2+</sup>-deficient treatments (Gong et al., 1997). In contrast, Ogawa et al. (2000) demonstrated that although the active oxygen scavenging enzymes SOD and CAT were stimulated in hooky cypress (Chamaecyparis obtusa) treated with 5 mM Al (AlCl<sub>3</sub>), whereas Ca suppressed the antioxidant addition enzymes.

#### Alleviation of Al-toxicity by Ca<sup>2+</sup>

There are many reports about the beneficial Ca effects on the amelioration

of Al-toxicity in different crops growing in acid soils (Mora *et al.*, 1999; Mora *et al.*, 2002). Akaya and Takenaka (2001) reported that Al-toxicity effects on the photosynthesis of *Quercus glauca* could be ameliorated by basic cations, especially Ca<sup>2+</sup> and Mg<sup>2+</sup>. Other studies have shown that soil pH increases after the application of Ca amendments due to the displacement of Al<sup>3+</sup> and H<sup>+</sup> by Ca<sup>2+</sup> from the exchange sites into the solution (Alva and Sumner, 1988; Mora *et al.* 1999).

It has also been recognized that the Ca/Al molar ratio (Ritchey and Snuffer, 2002) is a good indicator of Al stress in nutrient solutions (Akaya and Takenaka, 2001; Ritchey and Snuffer, 2002) and may be used to predict acidity effect on plant growth and development. Indeed, it has been demonstrated that there is a 50% risk of a negative effect on tree growth when the Ca/Al ratio in soil solution is below 1.0 (Takami et al. 2005). Furthermore, this indicator may not be quite useful for Andisols due to their high OM content, which could be complex Al ions (Takahashi et al., 2006b). It has been shown that Ca has a beneficial effect on root hair growth and elongation in soybean plants affected by Al<sup>3+</sup> toxicity (Sanzonowicz et al., 1998).

In addition, Ca nutrients play an important role in fruit growth and quality in different crops, such as melons (Takasu et al., 2006a), blueberries (Blatt and Mc Rae, 1997) and crop yields of wheat (Caires et al., 2002), red clover (Zheljazkov et al., 2006), brussels sprouts (Carter and Cutcliffe, 1990) and ryegrass (Mora et al., 1999, 2002). Moreover, a higher concentration of Al in the soil solution resulted in a reduction in foliar concentrations of Ca, Mg, Mn and Zn, decreased net photosynthesis respiration processes, and reduced weight and length of shoots in red spruce (Picea rubens) (Schaberg et al., 2000). Watanabe and Osaki (2002) have also reported a relationship between negative accumulation of Al in leaves and other essential minerals. Kinraide (1998) reported that the short-term ability of Ca to alleviate Al3+ toxicity utilizes three mechanisms: 1) Displacement of Al<sup>3+</sup> by electrostatic effects on the cell surface, most probably by blocking plasma membrane channels to the toxic cation (Kinraide, 1998); 2) Restoration of Ca<sup>2+</sup> on cell membrane surface with Ca addition, when Al has reduced surface negativity (Kinraide et al., 2004); 3) Interactions between Ca<sup>2+</sup> and Al<sup>3+</sup> (Silva et al., 2005). Kinraide (1998) highlighted that in order to inhibit Al<sup>3+</sup> (1 µmol L<sup>-1</sup>) effect a Ca<sup>2+</sup> concentration approaching 1 mmol L<sup>-1</sup> is necessary.

#### Use of Ca as amendments in acid soils

Many studies report the beneficial Ca effects in different crops growing in acid soils (Mora *et al.*, 2002). Currently, Ca application is carried out through different practical alternatives (Campbell *et al.*, 2006; Takasu *et al.*, 2006a,b) including: common liming oxides (CaO), hydroxides [Ca(OH)<sub>2</sub>], silicates of Ca or Ca-Mg, carbonates as calcites (CaCO<sub>3</sub>) and dolomites [CaMg(CO<sub>3</sub>)<sub>2</sub>], and sulfate salts (Tisdale *et al.*, 1985) as mined gypsum and gypsum by-product such as PG, titanogypsum or red gypsum (Garrido *et al.*, 2003; Illera *et al.*, 2004).

Liming is a very common practice in approximately 22 countries that are benefitting substantially from well established liming practices (Scott *et al.*, 2000) for restoring available Ca for plants (Mora *et al.*, 1999; 2002), correcting acidic soils (Scott *et al.*, 2000), alleviating Al and Mn toxicity (Illera *et al.*, 2004) and avoiding metal leaching as cadmium (Cd), copper (Cu) and lead (Pb) in polluted soils (Campbell *et al.*, 2006). In general, the responses of cultivated

plants to Ca application are positively correlated with an increase in both top and roots DW, crop yield and improvement in quality in different crops such as soybean (Caires et al., 2006; Bachiega et al., 2007), blueberries (Blatt and Mc Rae, 1997), wheat (Caires et al., 2002), coffee (Hue, 2005) and tomato (Tuna et al., 2007). However, its use strongly depends on crop types, placement, deep requirement, soil texture and OM soil content, as well as pH, time and/or frequency of liming and the nature and cost of the amendment material (Schuman et al., 1994; Takasu et al., 2006a).

#### **CALCAREOUS AMENDMENT TYPES**

#### Lime (calcite and dolomite)

The major limestones are CaCO<sub>3</sub> and [Ca Mg (CO<sub>3</sub>)<sub>2</sub>] (von Willert and Stehouwer, 2003). The addition of CaCO<sub>3</sub> is associated with various reaction steps with H<sub>2</sub>O soil: forming Ca<sup>2+</sup> that later can be up taken by roots or lost by water drainage (Tisdale et al., 1985) and HCO<sub>3</sub> that increases soil pH (Scott et al., 2000). The major direct benefits of limestone application are the pH increase in soils, particularly those having levels below 5.0-5.5 (Mora et al., 2006) and a decrease of toxic concentrations of Al and Mn (Hue, 2005; Caires et al., 2006). The indirect benefits of limestone application to acid soils are more effective cationic exchange capacity (CEC) (de Castro et al., 1999), additional supply of Ca<sup>2+</sup> as well as Mg<sup>2+</sup>, if dolomitic limestones are used (Pavan et al., 1984), and enhanced P availability by inactivation of Fe and Al (Tisdale et al., 1985). Indeed, a reduction of P adsorption and increased productivity in two Chilean Andisols treated with calcitic and dolomitic limes have been reported (Mora et al. 1999). Other indirect benefits are improved micronutrient availability with adequate range of liming (Tisdale *et al.*, 1985) and amelioration of the nitrification and nitrogen (N) fixation (Campillo *et al.*, 2005). Deep incorporation of lime increases also roots development, resulting in an increased crop production (Sumner *et al.* 1986; Carvalho and van Raij 1997).

In addition to the lime effects on soils discussed above, there are documented beneficial effects of lime use on different crops growing in acid soils. Hue (2005)reported that amendments were positively correlated with a good growth of coffee plants. Mora et al. (2002) found that lime increased the growth and reduced the weed presence in perennial pastures of ryegrass (Lolium perenne) and white clover (Trifolium repens) growing in Andisols. Redente and Richards (1997) used lime plus NPK fertilizer. These applications increased shoot and root biomass of wheatgrass (Agropyron spicatum) plants growing in smelter soils. This amendment reduced the trace element availability for plants and their concentrations in shoot biomass. In this context, Garland and Wilkins (1981) found that barley roots subjected to Pb toxicity increased their biomass and length when Ca concentration was increased from 12 to 72 mM. Recently, Han et al. (2007) showed a significant reduction (20-50%) in Pb concentrations in roots and stems in tea plants growing in acid soils after the second year of lime application. However, in watermelon lanatus), Locascio (Citrullus Hochmuth (2002) showed that it is not necessary for soils low in toxic elements such as Mn and Al, additional Ca from lime [0 to 4.5 ton per hectare (t ha<sup>-1</sup>)], since only a 10% increase was found in the first growing season and no effect was found in the second growing season. On the other hand, application of 4 t ha<sup>-1</sup> of dolomite in a European forest of Picea abies increased the development of fresh fine roots and decreased the degraded lignin (Rosenberg et al., 2003). Similar results were found earlier by Bakker et al. (1999a) in a forest of sessile oak (Quercus petraea) limed with CaCO<sub>3</sub>. Lime application significantly reduced the incidence of fungus Pythium coloratum infection in carrot (Daucus carota) (El-Tarabily et al., 1997).

#### Phosphogypsum

PG is a primary by-product of phosphoric acid in the fertilizer industry (Kumar, 2002). The chemical composition of PG varies depending on the phosphate rock used as a source in the production process (Korcak, 1988). It contains mainly Ca (total concentration of 116,800 mg kg<sup>-1</sup> and exchangeable concentration of 45,430 mg kg<sup>-1</sup>) and SO<sub>4</sub><sup>2-</sup> (total concentration 83,200 mg kg<sup>-1</sup>) as well as small amounts of other elements such as P, Si and fluoride (F) (Campbell et al., 2006). PG has been suggested as a possible mechanism for toxic Al alleviation by complexation with F in the pH range of 4.1-5.3 (Alva and Sumner, 1988).

PG contains also trace amounts of barium (Ba), chromium (Cr), Cu, nickel (Ni), zinc (Zn) and some radionuclides not hazardous for handling (Garrido *et al.* 2003). PG byproducts are available in different regions of the world (Carvalho and van Raij, 1997). Its annual production is estimated to be 5 million t in India (Kumar, 2002), 27.2 million t in the United States (Florida) (Korcak, 1988) and nearly 2.4 million t in Brazil (Carvalho and van Raij, 1997). The recommended amounts of PG for use in agriculture vary from 500 to 1000 kg ha<sup>-1</sup> (Mays and Mortvedt, 1986).

PG has been used as an alternative for Ca and SO<sub>4</sub><sup>2-</sup> addition for correcting both surface and deep acidity and Al-toxicity in acid soils such as Andisols, Oxisols and

Ultisols (Toma and Saigusa, 1997; Garrido et al., 2003) (Table 1). It is used alone or in combination with other synthetic organic polymers for preventing runoffs and erosion in agricultural soils exposed to heavy rainstorms (Tang et al, 2006). Alva and Sumner (1990) found that PG (2 t ha<sup>-1</sup>) increased Ca content in plant tissues and growth of both alfalfa tops and roots (Medicago sativa cv. Hunter River) and soybean cv. Lee crops. These changes were attributed to amelioration of subsoil acidity (60 to 80 cm), ligand exchange among  $SO_4^{2-}$  and OH, and a decrease in exchangeable Al. In a subterranean clover pasture growing under acidic soil conditions, PG mixed with CaCO<sub>3</sub> and gypsum at a rate 2,500 kg ha<sup>-1</sup> reduced Al<sup>3+</sup> concentration in solution and on exchange sites at 0-5 cm, but no significant changes were observed deeper in the soil (Smith et al., 1994). A similar experiment with a raised pH in wheat var. Jabato growing under greenhouse conditions was performed by Peregrina-Alonso et al. (2006). Pavan et al. (1984) showed effects of PG amendment to a depth of 60 cm, obtaining increased root density and decreased Al in apple trees (Malus domestica) growing in Brazilian Oxisols. The improvement of Ca, Mg and SO<sub>4</sub><sup>2</sup>- uptake by plants and pH correction together with a decreased Al level in acid soil in Thailand were performed on sugar corn crops by Damampai et al. (2007), who obtained an enhanced DW. In wheat, Mariscal-Sancho et al. (2009) studied the effects of PG (1.4 to 84.2 t ha<sup>-1</sup>) on biomass production and composition. They found an increase in biomass F, Al and Si at lower of PG rates (0 - 16.8 t ha<sup>-1</sup>), but not at higher rates (67.3 t ha<sup>-1</sup>). However, the highest PG rates increased plant Al and F contents, with the last reaching toxic levels for the consumer. Similarly, in a soil pot culture with canola, provided with 0.30, 0.75, and 1.50 g kg<sup>-1</sup> PG over 33 days, shoot and root growth increased with a maximum increase of root fresh weight (FW) at dose 0.30 g kg<sup>-1</sup>. This growth is correlated with an improvement in Ca uptake (Takasu *et al.*, 2006b). Saigusa and Toma (1997) explained that Ca applied as PG had an average movement of 55% in subsoil related to 5% of lime in non-allophanic Andisols.

Literature report negative toxic PG effects on soils and plant production. Mays and Mortvedt (1986) applied 0, 22, and 112 t ha<sup>-1</sup> in soils sown with corn (Zea mays), wheat, and soybean, to know the effects on crop growth and uptake of Cd and radium (Ra) when added PG. It was demonstrated that, corn production decreased at a high PG rate (112 t ha<sup>-1</sup>). but wheat and sovbeans were not affected. Nutrient elements and Cd and Ra contained in grains and soils were not affected by PG application. These experiments revealed that PG origin has influence on PG radioactive composition. Papastefanou et al. (2006) experimented with PG amendments in soils and detected an increase in such radionuclides as radium-226 (226Ra) (derived from a uranium series), from 50 to 479 Becquerel (Bq) kg<sup>-1</sup> in the evaluated rice plants, and recommended previous PG checking for agricultural According the U.S purposes. to Environmental Protection Agency, controlled PG use is permitted if 226Ra levels are ≤10 pCi g<sup>-1</sup> (Korcak, 1988). In another research, Al-Oudat et al. (1998) obtained lower levels of radionuclides (1.1 Bq kg<sup>-1</sup> DW) in *Trifolium pilulare* and barley var. Arabi Abyad in both the vegetative parts and grains of barley, in addition to increased plant height, shoot number and DW in both crops (40 to 60% in barley). An interesting response by the photosynthetic apparatus was found by Krutilina et al. (2000) when barley and corn seedlings were amended with PG (10 t ha<sup>-1</sup>). Negative effects on the photoactivity of chloroplasts (21.00 and 14.25, respectively) were found even lower than the control. These effects may be explained by an imbalance of Ca/Mg or Ca/Fe relations in plants that inhibit photosynthetic activity despite an increase of chlorophyll (Chl) a, b and Chl a+b content in both species compared with a non-amended control.

#### **Gypsum**

Calcium sulfate (CaSO<sub>4</sub> x H<sub>2</sub>O also CaSO<sub>4</sub> x 2H<sub>2</sub>O calcium sulfate dihydrate and plaster of Paris, CaSO<sub>4</sub> 1/2H<sub>2</sub>O calcium sulfate hemihydrate) (Mandal and Mandal, 2002), more commonly known as gypsum, occurs geologically as an evaporate mineral associated with sedimentary deposits (Korcak, 1988). Currently, gypsum application may be an interesting option as an amendment in soils under acidic conditions because its most important property (from an agricultural point of view) is its water solubility (2.5 g L<sup>-1</sup> in water), which is higher than calcite lime (0.5 g L<sup>-1</sup> in water) (Korcak, 1988). It represents also an important source of Ca<sup>2+</sup> and sulfur (S) (Bolan et al., 1993) for plant nutrition and, according to some authors, it can improve mineral content in vegetal tissues, such as N, P, K, Ca, Mn, S and Zn (Caires et al., 2006; Tuna et al., 2007).

Gypsum use benefits the chemical properties of soils. It increases subsoil Ca (Caires *et al.*, 2006), decreases subsoil acidity (Toma *et al.*, 1999) and reduces exchangeable Al (Ritchey and Snuffer, 2002; Hue, 2005). With respect to physical properties, the benefits of gypsum include increased infiltration(Sahin *et al.*, 2003; Chen *et al.*, 2009), increased soil aggregation (Chen *et al.*, 2009), decreased Na adsorption (Gambaudo, 2004), improved or increased

**Table 1.** Effects of PG dose applications on different plant crops in acid soils.

Doses (t ha <sup>-1</sup> )	Species	Effects	Authors
2.0	Alfalfa	Top and root growth	Alva and Sumner, 1990
	Soybean	Increasing Ca content in plant tissues	
		Decreasing exchangeable Al	
2.5	Subterranean clover	Reduced Al <sup>3+</sup> concentration in	Smith et al., 1994
		solution and at exchange sites	
- 0		(0-5 cm)	
2.0	Apple tree	Increased root density and	Pavan <i>et al.</i> , 1984
		decreased Al <sup>3+</sup> (60 cm depth)	
0.5	Sugar corn	Improvement of Ca, Mg and	Dam-ampai et al., 2007
		SO <sub>4</sub> <sup>2+</sup> uptake by plants	
		Decreasing of Al level	
10.0	Barley	Negative effects on	Krutilina et al., 2000
	Corn	photoactivity of chloroplast	
		Increased chorophyll a, b and	
		a+b content	
4.0	Melon	Increased dry matter weights	Takasu et al., 2006a
		Top and root growth	

root development (Takahashi *et al.*, 2006a) and decreased soil compactation (Gambaudo, 2004). Other benefits are an increase in the hydraulic conductivity of soil after consecutive gypsum applications (Sahin *et al.*, 2003), and a reduction in metal toxicities has also been documented (Campbell *et al.*, 2006).

An important gypsum characteristic is the reduction of toxic Al and the increase in the Ca status in subsoil (Toma et al., 2005) (Table 2), without or only slightly altering pH conditions (Takahashi et al., 2006a). If the pH ranges from 4.5 to 8.4, the addition of gypsum will have no effect on the soil pH (Franzen et al., 2006). It has been reported that the reduction of  $Al^{3+}$ gypsum exchangeable by precipitation of Al-hydroxy-sulfate minerals or aluminum sulfate (AlSO<sub>4</sub><sup>+</sup>) formation is considerably less toxic for plants (Saigusa and Toma, 1997; Garrido et al., 2003). For Alva et al. (1991) the role of SO<sub>4</sub> in the reduction of Al-toxicity is very important in subsoil, where Al

complexes organic ligands. According to Shamshuddin et al. (1991), complexing organic ligands after gypsum application in acid soils in Malaysia resulted in an increase in AlSO<sub>4</sub><sup>+</sup> activity and a decrease in Al3+ activity, which correlated with increased corn yields. Mora et al. (1999) reported that gypsum application to ryegrass growing in an Andisol rich in OM resulted in a considerable yield increase and a 50% reduction in Al concentration with no significant changes to pН. characteristic is very important, for example in crops such as blueberry (Vaccinium spp.), which must developed in acid conditions (pH 4.0-5.2), but that are sensitive to Al-toxicity (Lyrene and Muñoz, 1997). A similar situation occurs with another Ericaceae like rhododendron (Rhododendron spp.) growing in pH soil ranging from 3.8-6.0, depending on the species (Giel and Bojarczuk, 2002). In these cases, gypsum is a good alternative for amending, because the CaCO<sub>3</sub> excess in the soils has a negative effect on their performance. According to Takahashi et al. (2006a) in Andisols the Al release by gypsum will depend of OM content, being more effective in soil with a lower humic substance content, also Toma et al. (2005) showed that gypsum application in a nonallophanic Andisol was more effective on a soil horizon with lower humus content. Brady et al. (1993) studied the effects of three monomeric Al species, Al<sup>3+</sup>, Al(OH)<sub>2</sub><sup>+</sup> and Al(OH)<sup>2+</sup>, and their influence on root growth in soybean amended with calcium sulfate (500-2000 mM). The negative effects of these species on root development were inhibited at gypsum concentration of The effects of 500mM. gypsum application on different crops in alleviating Al-toxicity has been well

studied in soil and its horizon as well as at different pH, depths and OM contents (Favaretto et al., 2006), but these effects are relatively less studied in respect to plant physiology responses. In this context, gypsum amendment in nutrient solution (Ca 0, 25, 75 or 225 mM) with Al (200 mM) increased the mean mineral content in leaves in special cations, such as Ca and Zn (mg kg<sup>-1</sup>), reduced Al in leaf tissue and increased the respiration rates (Schaberg et al., 2000). According to Caires et al. (2006), the surface gypsum application resulted in an improved root growth of soybean and elevated nutrients and water uptake together with an improvement in S, P and K content in grains. Bakker (1999b) also concluded that gypsum increased the fine root biomass and length of oak growing in acid soils, even four to five years after

**Table 2.** Effects of gypsum doses application on different plant crops in acid soils.

Doses (t ha <sup>-1</sup> )	Crop Species	Effects	Authors
2.0	Ryegrass	Yield increase and 50% reduction of Al concentration	Mora et al.,1999
0.5- 4.3	Brussels sprout	Raised Ca and S tissue level, marketable yields. Increasing B, Mn, Fe, and Zn in the leaf tissue	Carter and Cutcliffe, 1990
4.0	Lowbush blueberry	Increased foliar content of N, P, K, S, Mn, and Ca; length of stem, live buds, and quantity of blossoms	Sanderson and Eaton, 2004
4.0	Lowbush blueberry	Raised N, K, Ca, Mn and S and significantly reduced Mg and Fe	Sanderson, 2004
2.5	Highbush blueberry	Increase in root and leaf Ca content	Korcak, 1992

application. In brussels sprouts grown in a low-calcium soil, gypsum application (0.5- 4.3 t ha<sup>-1</sup>) raised tissue Ca levels and marketable yields significantly as well as increasing leaf S, boron (B), Mn, Fe, Ca and Zn content (Carter and Cutcliffe, 1990). Applying gypsum (4 t ha<sup>-1</sup>) with NPK fertilizer (300 kg ha<sup>-1</sup>) on lowbush blueberry (Vaccinium augustifolium) growing in acid soil increased foliar content of N, P, K, S, Mn and Ca, in addition to increasing the stem length, live buds and the blossom quantity (Sanderson and Eaton, 2004). In 2004, Sanderson evaluated the responses in lowbush blueberry to gypsum (4 t ha<sup>-1</sup>) field assays. This amendment elevated N, K, Ca, Mn and S and significantly reduced Mg and Fe in comparison with the control. Korcak (1992) reported on the increase in root and leaf Ca content in highbush blueberry (V. corymbosum), which did not affect soil pH significantly. However, Hanson and Berkheimer (2004) declared that gypsum only increased Ca levels in soils in highbush blueberry, but that these levels were not affected in the leaves and fruits.

Little is known about the effects of gypsum on biochemical responses in plants affected by the presence of Al-(Boscolo et al., Šimonovičová et al., 2004). There is only information about Ca-Al interactions on biochemical responses (see above). This calls for further research in order to examine such phenomena. However, Guo et al. (2006) demonstrated that Ca (0.5, 1.0 and 3.0 mM) addition in barley seedlings growing in nutrient solution reduced Al-toxicity efficiently, which is reflected in an increase in root growth, a decrease in Al concentration and malondyaldehide (MDA) content, and increased SOD, POD, and CAT activities compared with Al-only treatment (100mM) (Guo et al., 2006). Finally,

calcium sulfate is also important because it can reduce the uptake of toxic levels of soil pollutants, such as high selenium (Se) (Mathews and Joost, 1989; Arthur *et al.*, 1993).

## Comparative effectiveness of calcareous amendments

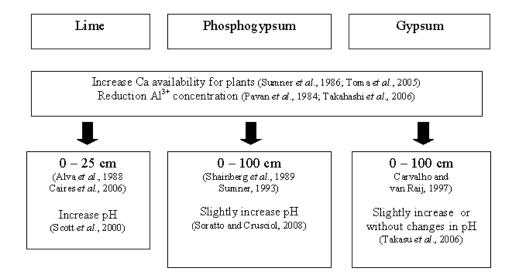
Soil pH could affect soil microbial activity and populations, soil chemical reactions and nutrient availability (Mullen et al. 2007). The progressive acidification of soils by different natural and anthropological factors has negative effects and growers must apply various amendments to sustain their crop production (Wang et al., 2006). In acid soils like Andisols, the amendments depend on conditions like agronomic management, OM content and fertility levels, local climatic conditions and crop type (Tisdale et al., 1985). There are a number of studies evaluating the qualities of different amendments in different crops and reporting on the advantages and disadvantages of these treatments.

#### Surface applications and subsoil effects

Liming is a practice largely used to neutralize the acidity of the surface soil layers, but does not seem to be effective in acidity amelioration at a subsoil level (Carvalho and van Raig, 1997). However, the deep lime incorporation requires the implementation of specific equipment and results in higher costs, which makes it unfeasible for use by small farm (Carvalho and van Raig, 1997). Alternatively, the surface application of gypsum or PG allowing leaching into subsoils has resulted in higher water and nutrient uptake by plant roots (Alva et al., 1988; Sumner, 1993). These effects are attributed to an increase in Ca content and a reduction in Al-toxicity at deeper soil layers (Toma et al., 2005). In addition, both gypsum and PG are the most mobile sources of Ca than CaCO<sub>3</sub> (von Willert and Stehouwer, 2003). In this context, the experiments reported by Sumner *et al.* (1986) demonstrated that deep lime incorporation into the soil (100 cm) and surface gypsum application increased root development in alfalfa growing in acid soils.

Lime applications also resulted in a complete Al3+ precipitation, increased soluble Ca levels and a 50% increase in yields. Surface application of gypsum resulted in a progressive reduction in soluble Al and increase in soluble Ca, creating a similar but lesser effect than liming and also resulted in 25% yield increases. Pavan et al. (1984) reported that gypsum was more effective in lowering Al concentration within the 100 cm depth profile, while lime effects were observed only in the upper 20 cm. Caires et al. (2006) showed that gypsum ameliorate subsoil pH and Al-toxicity, increasing Ca and S level in wheat

leaves. A comparative evaluation of lime, gypsum and PG demonstrated that lime treatment (CaCO<sub>3</sub> 2500 kg ha<sup>-1</sup>) increased exchangeable Ca and decreased exchangeable Al in the 0-5 cm soil layer, but no significant changes were observed below 5 cm, which suggested limited lime leaching. By contrast, gypsum and PG reduced these values to a 25 cm depth profile (Smith et al. 1994). Mc Cray et al. (2007) incorporated dolomite limestone (4.03 t ha<sup>-1</sup>) and PG (10 t ha<sup>-1</sup>) into the surface soil layer (15 cm). It was shown that PG moved downward much more rapidly than lime, increasing soil solution Ca ion activity to a depth of 80 cm within 5 months of application. Yield responses to PG were attributed to increased root growth below 20 cm, resulting from the increased Ca ion activity over a three-year period. CaCO<sub>3</sub> addition in two horizons (A and B) of non-allophanic Andisol in Japan reduced Al amounts complexed organically, as well as exchangeable Al, after 30 days of application (Takahashi et



**Figure 3.** Comparative effectiveness related to amendments at different soil layers.

al. 2006b). Gypsum (4.3 g kg<sup>-1</sup> and 8.6 g kg<sup>-1</sup>) has also improved the root growth of burdock (*Arctium lappa* cv. Kantan) on horizon B of the Andisol (Takahashi *et al.* 2006a) (Figure 3).

The amendment plays a role in root disease responses to manageable soil chemical factors, such as pH or Ca saturation. Allmaras et al. (1987) evaluated lime and gypsum treatment on a wheat-peas culture rotation and measured the propagated density of Fusarium solani ssp. pisi in the 0 to 15 cm soil layer. They found a decrease in the density of propagation (37%) of this fungus species by effect of lime, meanwhile between 15 to 45 cm of depth soil gypsum reduced its propagation density in 22%, therefore concluded that Ca can improve the resistance of the membrane in pea-root to attack by Fusarium pathogens, or allowing greater microbial antagonism.

#### Effects on pH and mineral content

Gypsum treatment does not affect soil pH as much as limestone (Figure 3), but results in increased Ca, S and Mn contents and decreased P and Mg levels (Ritchey et al., 1995). On the other hand, limestone impact on soils is carried out by increasing pH (Scott et al., 2000). Ritchey and Snuffer (2002) concluded that gypsum reduced both Mg in soil solution and orchard grass leaves (Dactylis glomerata L.) and tall fescue (Festuca arundinacea Schreb), but lime (dolomitic limestone) raised magnesium range in leaves. CaCO<sub>3</sub> Application raised pH from 5.7 to 6.0 in the Andisol and increased foliar and root Ca content in coffee plants (Hue, 2005). By contrast, gypsum did not increase pH, but raised Ca content in leaves (Hue, 2005). Hanson and Berkheimer (2004) added Lime (1,100 kg ha<sup>-1</sup>) in field assays for five seasons, and the soil pH values increased from 4.2 (1996) to 5.0 (2001), whereas gypsum (550 kg ha<sup>-1</sup>) amendment had a slighter effect and increased pH from 4.2 to 4.6 in the same period of time, while leaf Ca contents did not change significantly.

#### CONCLUSIONS AND PERSPECTIVES

The first symptoms of Al3+ damage in plant roots growing in acid soils have been well established; however, the effect on the upper parts such as stems, leaves and/or fruits remain a matter of controversy, despite the negative effects of Al<sup>3+</sup> on photosynthesis, photochemical parameters and cellular respiration have been well established. Al presence in plant tissues has been correlated to decreased leaf nutrient content, especially Ca<sup>2+</sup> and Mg<sup>2+</sup>, and damage to the chloroplast and mitochondrial membranes. Al<sup>3+</sup>-induced damage and toxicity are also related to Ca2+ interactions at apoplast and symplast levels and the regulation of cytosolic Ca<sup>24</sup> homeostasis. Both cations compete for the active sites of membrane structures to form ligands. This interaction is not fully understood, since each cation inhibits the other cation depending on the state of the membrane. The few reports regarding the interaction between Ca<sup>2+</sup> and Al<sup>3+</sup> have demonstrated that Ca<sup>2+</sup> decreases the enzymatic antioxidant activity of SOD, CAT and POD, concomitant with a decrease in the toxic Al<sup>3+</sup> levels. Nevertheless, other authors suggest that the antioxidant ability could be favored by the interaction between Ca<sup>2+</sup> and Al<sup>3+</sup>. The knowledge of the non-enzymatic antioxidant defense against Al stress is less recognized than the enzymatic one. Further studies are needed to better understand the mechanisms involved in the Ca-Al interactions that affect such physiological and biochemical processes as photosynthesis, respiration, antioxidant activities, signal transduction and cellular homeostasis in plants growing in acid soils like Andisols.

#### **ACKNOWLEDGEMENTS**

We would like to thank FONDECYT N°11080231 Project for financial support and MECESUP FRO 0601, Scholarship.

#### REFERENCES

- **Abreu Jr., C. H., Muraoka T., Lavorante A. F. 2003.** Exchangeable aluminum evaluation in acid soils. Scientia Agricola 60(3), 543-548.
- **Akaya, M., Takenaka, C. 2001.** Effects of aluminum stress on photosynthesis of *Quercus glauca* Thumb. Plant Soil 237, 137 146.
- Allmaras, R. R., Kraft, J. M., Pikul jr, J. L. 1987. Lime and gypsum effects on pea-root-pathogen inoculum and related factors in a wheat-peas rotation. Agron. J. 79, 439 445.
- Al-Oudat, M., Arslan, A., Kanakri, S. 1998. Physical and chemical properties, plant growth, and radionuclide accumulation effects from mixing phosphogypsum with some soils. Commun. Soil Sci. Plan. 29, 2515 2528.
- Alva, A. K., Kerven, G. L., Edwards, D. G., Asher, C. J. 1991. Reduction in toxic aluminum to plants by sulfate complexation. Soil Sci. 5, 351 359.
- **Alva, A. K., Sumner, M. E. 1990.** Amelioration of acid soil infertility by phosphogypsum. Plant Soil. 128, 127 134.
- Alva, A. K., Sumner, M. E. 1988. Effects of phosphogypsum or calcium sulfate on reactive aluminum in solutions at varying pH. Commun. Soil Sci. Plan. 19, 1715 1730.
- **Arthur, M. A., Rubin, G., Woodbury, P. B., Weinstein, L. H. 1993.** Gypsum amendment to soil can reduce selenium uptake by alfalfa grown in the presence of coal fly ash. Plant Soil 148, 83 90

- **Babourina, O., Voltchanskii, K., Newman, I., Rengel, Z.. 2005.** Ca<sup>2+</sup> effects on K<sup>+</sup> fluxes in Arabidopsis seedlings exposed to Al<sup>3+</sup>. Soil Sci. Plant Nutr. 51, 733 736.
- Bachiega Z., Ferracciú Alleoni, L. R., Caires, E. F. 2007. Nutrient concentration in soil water extracts and soybean nutrition in response to lime and gypsum applications to an acid Oxisol under no-till system. Nutr. Cycl. Agroecosys. 79, 169 179
- Bakker, A. J. M., Grath, S. P. M., Reeves, R. D., Smith, J. A. C. 2000. Metal hyperaccumulator plants: a review of the ecology and physiology of a biological resource for phytoremediation of metal-polluted soils. Phytoremediation of Contaminated Soil and Water (Terry, N. & Banuelos, G., Eds.) pp. 85-107
- **Bakker, M. R. 1999a.** The effect of lime and gypsum applications on a sessile oak (*Quercus petraea* (M.) Liebl.) stand at la croix-scaille (French Ardennes) fine root dynamics. Plant Soil 206, 109 121.
- Bakker, M. R., Kerisit, R., Verbist, K., Nys, C. 1999b. Effects of liming on rhizosphere chemistry and growth of fine roots and of shoots of sessile oak (*Quercus petraea*). Plant Soil. 217, 243 255.
- Blamey, F. P. C., Ostatek-Boczynski, Z., Kerven, G. L. 1997. Ligand effects on aluminium sorption by calcium pectate. Plant Soil. 192, 269 275.
- **Blatt; C. R., McRae, K. H. 1997.** Marketable yield response of two lowbush blueberries to preplant applications of gypsum, calcitic and dolomitic limestones. J. Small Fruit Viticulture 5, 13 26.
- **Blokhina, O., Virolainen, E., Fagerstedt, K. V. 2003.** Antioxidants, oxidative damage, and oxygen deprivation stress: A review. Ann Bot-London 91, 179 194.
- Bolan, N. S., Syers, J. K., Sumner, M. E. 1993. Calcium-induced sulfate adsorption by soils. Soil Sci. Soc. Am. J. 57, 691 696.
- **Boscolo, P., Menossi, M., Jorge, R. A. 2003.** Aluminum-induced oxidative stress in maize. Phytochemistry 62.181 189.

- **Brady, D. J., Edwards, D. G., Asher, C. J., Blamey, P. C. 1993.** Calcium amelioration of aluminium toxicity effects on root hair development in soybean [*Glycine max* (L.) merr.]. New Phytol. 123, 531 538.
- **Bush, D. S. 1995.** Calcium regulation in plant cells and its role in signaling. Annu. Rev. Plant Physiol. Plant. Mol. Biol. 46, 95 122.
- Caires, E. F., Churka, S., Garbuio, F. J., Ferrari, R. A., Morgano, M. A. 2006. Soybean yield and quality as a function of lime and gypsum applications. Sci. Agric. 63, 370-379.
- Caires, E. F., Feldhaus, I. C., Barth, G., Garbuio, F. J. 2002. Lime and gypsum application on the wheat crop. Scientia Agric. 59, 357 364.
- Campbell, C. G., Garrido, F., Illera, V., García-González, M., T. 2006. Transport of Cd, Cu and Pb in an acid soil amended with phosphogypsum, sugar foam and phosphoric rock. Appl. Geochem. 21, 1030 1043.
- Campillo, R., Urquiaga, S., Undurraga, P., Pino, I., Boddey, R. M. 2005. Strategies to optimize biological nitrogen fixation in legume/grass pastures in the southern region of Chile. Plant Soil 273, 57 67.
- Carter, M. R., Cutcliffe, J. A. 1990. Effects of gypsum on growth and mineral content of brussels sprouts, and soil properties of Arthic Podzols. Fertilizer Res. 24, 77 84.
- Carvalho, M. C. S., van Raij, B. 1997. Calcium sulphate, phosphogypsum and calcium carbonate in the amelioration of acid subsoils for root growth. Plant Soil 192, 37 48.
- Chaney, R. I. 1989. Toxic element accumulation in soil and crop, protecting soil fertility and agricultural food-chains. In: Inorganics contaminants in the vadose zone (eds B. Yosef, N. J. Barrow & J. Goldshmid), pp. 140 158. Springer-Verlag, Berlin.
- Chen, L., Ramsier, C., Bighamc, J., Slater, B., Kost, D., Lee, Y. B., Dick, W. A. 2009. Oxidation of FGD-CaSO<sub>3</sub> and effect on soil chemical properties when applied to the soil surface. Fuel 88, 1167 1172.
- Cheng, S., Willmann, M. R., Chen, H., Sheen, J. 2002. Calcium signaling through protein kinases. The Arabidopsis calcium-dependent protein kinase gene family. Plant Physiol. 129, 469 485.

- **Dam-ampai, S., Nilnond, C., Onthong, C. 2007.** Effect of some soil amendments on soil properties and plant growth in southern Thailand acid upland soil. Songklanakarin J. Sci. Technol. 29, 117 131.
- **Danilov, R. A., Ekelund, N. G. A. 2002.** Effects of short-term and long-term aluminium stress on photosynthesis, respiration, and reproductive capacity in a unicellular green flagellate (*Euglena gracilis*). Acta Hydroch. Hydrob. 30, 190 196.
- de Castro, O. M., de Camargo, O. A., Vieira, S. R., Filho, J. V. 1999. Effect of two types of lime on some soil physical attributes of an Oxisol from Brazil. Commun. Soil Sci. Plan. 30, 2183 2195
- **Delhaize, E., Ryan, P. R. 1995.** Aluminum toxicity and tolerance in plants. Plant Physiol. 107, 315 321.
- El-Tarabily, K. A., Hardy, G. E., Sivasithamparam, K., McKay, A. G. 1997. Amendment of soil with lime or gypsum and its effect on cavity spot disease of carrots (*Daucus carota* L.) caused by *Pythium coloratum*. Aus. J. Exp. Agr. 37, 265 270.
- **Favaretto, N., Norton, L. D., Joern, B. C., Brouder, S. M. 2006.** Gypsum amendment and exchangeable calcium and magnesium affecting phosphorus and nitrogen in runoff. Soil Sci. Soc. Am. J. 70, 1788 1796.
- **Foy, C. D. 1984.** Physiological effects of hydrogen, aluminum, and manganese toxicities in acid soil. In: F. Adams, Ed, Soil Acidity and Liming. American Society of Agronomy, Madison, Wi, 57 97.
- **Foy, C. D., Chaney, R. L.,White, M. C. 1978.** The physiology of metal Al-toxicity in plants. Annu. Rev. Plant Physiol. 29, 511 566.
- **Foyer, C. H., Noctor, G. 2005.** Oxidant and antioxidant signalling in plants: A re-evaluation of the concept of oxidative stress in a physiological context. Plant Cell Environ. 28, 1056–1071.
- **Franzen, D., Rehm, G., Gerwing, J. 2006.** Effectiveness of gypsum in the North-central region of the U. S. Extension Service. North Dakota State University. 4p.
- Garland, C. J., Wilkins, D. A. 1981. Effect of calcium on the uptake and toxicity of lead in *Hordeum vulgare* L. and *Festuca ovina* L. New Phytol. 87, 581 593.

- Garrido, F., Illera, V., Vizcaíno, C., García-González, M. T. 2003. Evaluation of industrial by-products as soil acidity amendments: chemical and mineralogical implications. Eur. J. Soil Sci. 54, 411 422.
- **Gambaudo, S. 2004.** Calidad del yeso natural para uso agrícola. Inta Estación experimental agropecuaria Rafaela. Informacion técnica cultivos de verano. Campaña 2006. Publicación miscelánea N ° 106.
- **Ghanati, F., Morita, A., Yokota, H. 2005.** Effects of aluminum on the growth of tea plant and activation of antioxidant system. Plant Soil 276, 133 141.
- **Giel, P., Bojarczuk, K. 2002.** The effect of high concentration of selected calcium salts on development of microcuttings of rhododendron r. '*Catawbiense grandiflorum*' in *in vitro* cultures. Dendrobiology 48, 23 29.
- Gilroy, S., Bethke, P. C., Jones, R. L. 1993. Calcium homeostasis in plants. J. Cell Sci. 106, 453 462.
- Gong, M., Chen, S. N., Song, Y. Q., Li, Z. G. 1997. Effect of calcium and calmodulin on intrinsic heat tolerance in relation to antioxidant systems in maize seedlings. Aus. J. Plant Physiol. 24, 371 379.
- Guo, T., Chen, Y., Zhang, Y., Jin. Y. 2006. Alleviation of Al-toxicity in barley by addition of calcium. Agr. Sci.China. 5, 828 833.
- **Guo, T., Zhang, G., Zhou, M., Wu, F., Chen, J. 2004.** Effects of aluminum and cadmium toxicity on growth and antioxidant enzyme activities of two barley genotypes with different al resistance. Plant Soil 258, 241 248.
- Han, W. Y., Shi, Y. Z., Ma, L. F., Ruan, J. Y., Zhao, F., J. 2007. Effect of liming and seasonal variation on lead concentration of tea plant (*Camellia sinensis* (L.) O. Kuntze). Chemosphere 66, 84 90.
- **Hanson, E. J., Berkheimer, S. F. 2004.** Effect of soil calcium applications on blueberry yield and quality. Small Fruits Review 3, 133 139.
- **Hede, A. R., Skovmand, B., López-Cesati, J. 2001.** Acid soil and aluminum toxicity, In: M.P. Reynolds, J.J. Ortiz-Monasterio, and A. Mchab (eds.). Application of physiology in wheat breeding. International Maize and Wheat Improvement Center p. 172 182.

- **Hepler, P. K. 2005.** Calcium: A central regulator of plant growth and development. Plant Cell 17, 2142 2155.
- **Homann, P. H. 2002.** Chloride and calcium in photosystem II: from effects to enigma. Photosynth. Res. 73, 169 175.
- Hoshino, A. A., Boni, T. A., Prioli, J. A., Pereira Bravo, J., Pinto Priori, S. M. A. 2000. Changes caused by aluminum in protein and carbohydrate contents in the apex of maize seminal roots. Acta Scientiarum 22, 877 882.
- **Huang, D., Ou, B., Prior, R. L. 2005.** The chemistry behind antioxidant capacity assays. J. Agric. Food Chem. 53, 1841 1856.
- Huang, J. W., Shaff, J. E., Grunes, D. L., Kochian, L. V. 1992. Aluminum effects on calcium fluxes at the root apex of aluminum-tolerant and aluminum-sensitive wheat cultivars. Plant Physiol. 98, 230 237.
- **Hue, N. V. 2005.** Responses of coffee seedlings to calcium and zinc amendments to two Hawaiian acid soils. J. Plant Nutr. 27, 261 274.
- **Iamarino, M., Terribile, F. 2008.** The importance of andic soils in mountain ecosystems: a pedological investigation in Italy. Eur. J.Soil Sci. 59, 1284 1292.
- Illera, V., Garrido, F., Vizcayno, C., García-González, M. T. 2004. Field application of industrial by-products as Al-toxicity amendments: chemical and mineralogical implications. Eur. J. Soil Sci. 55, 681 692.
- **Jiang, Y., Huang, B. 2001.** Effects of calcium on antioxidant activities and water relations associated with heat tolerance in two cool-season grasses. J. Exp. Bot. 52, 341 349.
- Jones, D. L., Kochian, L. V., Gilroy, S. 1998. Aluminum induces a decrease in cytosolic calcium concentration in by-2 tobacco cell cultures. Plant Physiol. 116, 81 89.
- **Jones, D. L., Kochian, L. V. 1997.** Aluminum interaction with plasma membrane lipids and enzyme metal binding sites and its potential role in al cytotoxicity. Febs. Lett. 400, 51 57.
- **Kameyama, K., Miyamoto, T. 2008.** Measurement of solid phase permittivity for volcanic soils by time domain reflectometry. Eur. J. Soil Sci. 59, 1253 1259.

- **Kinraide, T. B., Pedler, J. F., Parker, D. R. 2004.** Relative effectiveness of calcium and magnesium in the alleviation or rhizotoxicity in wheat induced by copper, zinc, aluminum, sodium, and low pH. Plant Soil 259, 201 208.
- **Kinraide, T. H. 1998.** Three mechanisms for the calcium alleviation of mineral toxicities. Plant Physiol. 118, 513 520.
- **Khan, N. A., Samiullah, S., Singh, .S, Nazar, R. 2007.** Activities of antioxidative enzymes, sulphur assimilation, photosynthetic activity and growth of wheat (*Triticum aestivum*) cultivars differing in yield potential under cadmium stress. J. Agron. Crop Sci. 193, 435 444.
- **Kleber, M., Jahn, R. 2007.** Andosols and soils with andic properties in the German soil taxonomy. J. Plant Nutr. Soil Sci. 170, 317 328.
- **Kochian, L. V., Pineros, M. A., Hoekenga, O. A. 2005.** The physiology, genetics and molecular biology of plant aluminum resistance and toxicity. Plant Soil 274, 175 195.
- **Kochian, L. V., Hoekenga, O. A., Piñeros, M. A. 2004.** How do crop plants tolerate acid soils? mechanisms of aluminum tolerance and phosphorous efficiency. Annu. Rev. Plant Biol. 55, 459 93.
- **Kochian, L. V. 1995.** Cellular mechanisms of aluminum toxicity and resistance in plants. Ann. ev. Plant Physiol. Plant Mol Biol. 46, 237 260.
- **Korcak, R. F. 1992.** Short-term response of blueberry to elevated soil calcium. J. Small Fruit Viticulture. 1, 9 20.
- **Korcak, R. F. 1988.** Fluidized bed material applied at disposal levels: effects on an apple orchard. J. Am. Soc. Hort. Sci. 113, 189 193.
- Krutilina, V. S., Polyanskaya, S. M., Goncharova, N. A., Letchamo, W. 2000. Effects of zeolite and phosphogypsum on growth, photosynthesis and uptake of Sr, Ca and Cd by barley and corn seedlings. J. Environ. Sci. Heal A. 35, 15 29.
- **Kumar, S. 2002.** A perspective study on fly ashlime–gypsum bricks and hollow blocks for low cost housing development. Constr. Build. Mater. 16, 519 525.

- **Kumar Roy, A., Sharma, A., Talukder, G. 1988.** Some aspects of aluminum toxicity in plants. Bot. Rev. 54, 145 178.
- Langer, H., Cea, M., Curaqueo, G., Borie, F. 2009. Influence of aluminum on the growth and organic acid exudation in alfalfa cultivars grown in nutrient solution. J. Plant Nutr. 32, 618 628.
- **Lecourieux, D., Ranjeva1, R., Pugin, A. 2006.** Calcium in plant defense-signalling pathways. New Phytol. 171, 249 269.
- **Lidon, F., Barreiro, M. 2002.** An overview into aluminum toxicity in maize. Bulg. J. Plant Physiol. 28, 96 112.
- **Lindberg, S., Strid, H. 1997.** Aluminium induces rapid changes in cytosolic pH and free calcium and potassium concentrations in root protoplasts of wheat (*Triticum aestivum*). Physiol. Plantarum 99, 405 414.
- **Locascio, S. J., Hochmuth, C. J. 2002.** Watermelon production as influenced by lime, gypsum, and potassium. Hortscience 37, 322 324.
- **Lyrene P. M., Muñoz, C. 1997.** Blueberry production in Chile. J. Small Fruit Viticulture 5, 1 20.
- Ma, B., Wan, J., Shen, Z. 2007.  $\rm H_2O_2$  production and antioxidant responses in seeds and early seedlings of two different rice varieties exposed to aluminum. Plant Growth Regul. 52, 91 100.
- **Ma, J. F. 2005.** Physiological mechanisms of Al resistance in higher plants. Soil Sci. Plant Nutr. 61. 609-612.
- **Ma, Q., Rengel, Z., Kuo, J. 2002.** Aluminium toxicity in rye (*Secale cereale*): root growth and dynamics of cytoplasmic Ca<sup>2+</sup> in intact root tips. Ann. Bot-London. 89, 241 244.
- **Mandal, P. K., Mandal, T. K. 2002.** Anion water in gypsum (CaSO<sub>4</sub> 2H<sub>2</sub>O) and hemihydrate (CaSO<sub>4</sub> 1/2H<sub>2</sub>O). Cement Concrete Res. 32, 313 316.
- Marion, G., Hendricks, D. H., Dutt, G. R., Fuller, W. H. 1976. Aluminium and silica solubility in soils. Soil Sci. 121, 76 82.
- Mariscal-Sancho, I., Espejo, R., Peregrina, F. 2009. Potentially toxic effects of phosphogypsum on palexerults in western Spain. Soil Sci. Soc. Am. J. 73, 146 153.

- **Mathews, B. W., Joost, R. E. 1989.** Use of sulfate salts to reduce subsoil aluminum toxicity: a review. J. Haw. Pac. Agri. 2, 24 30.
- Mays, D. A., Mortvedt, J. J. 1986. Crop response to soil applications of phosphogypsum. J Environ. Qual. 15, 78 81.
- Mc Cray, J. M., Sumner, M. E., Radcliffe, D. E., Clark, R. L. 2007. Soil Ca, Al, acidity and penetration resistance with subsoiling, lime and gypsum treatments. Soil Use Manage. 7, 193-199
- Meriga, B., Reddy, B. K., Rao, K. R., Reddy, L., Kishor, P. B. K. 2004. Aluminium-induced production of oxygen radicals, lipid peroxidation and DNA damage in seedlings of rice (*Oryza sativa*). J. Plant Physiol. 161, 63 68.
- Mittler R., Vanderauwera, S., Gallery, M., van Breusegem, F. 2004. Reactive oxygen gene network of plants. Trends Plant Sci. 9, 490 498.
- Mora, M. L., Pinilla, L., Rosas, A., Cartes, P. 2008. Selenium uptake and its influence on the antioxidative system of white clover as affected by lime and phosphorus fertilization. Plant Soil 303, 139 149.
- Mora, M. L., Cartes, P., Nuñez P., Salazar, M., Demanet. R. 2007. Movement of  $NO_3$ -N and  $NH_4^+$ -N in an Andisol and its influence on ryegrass production in a short term study. R. C. Suelo Nutr. Veg. 7, 46 64.
- Mora, M. L., Alfaro, M. A., Jarvis, S. C., Demanet, R., Cartes, P. 2006. Soil aluminum availability in Andisols of Southern Chile and its effect on forage production and animal metabolism. Soil Use Manage. 22, 95 101.
- Mora, M. L., Cartes, P., Demanet, R., Cornforth I. S. 2002. Effects of lime and gypsum on pasture growth and composition on an acid Andisol in Chile, South America. Commun. Soil Sci. Plant Anal. 33, 2069 2081.
- Mora, M. L., Schnettler, B., Demanet, R. 1999. Effect of liming and gypsum on soil chemistry, yield, and mineral composition of ryegrass grown in an acidic Andisol. Commun. Soil Sci. Plant Anal. 30, 1251 1266.
- **Mossor-Pietraszewska, T. 2001.** Effect of aluminium on plant growth and metabolism. Acta Biochim Pol. 3, 673 686.

- Mullen, R., Lentz, E., Watson, M. 2007. Soil acidity and liming for agronomic production. Extension Factsheet. 6p.
- Nanzyo, M., Shoji, S., Dahlgren, R. A. 1993. Physical characteristics of volcanic ash soils. In: Volcanic ash soils genesis, properties and utilization. S. Shoji, M. Nanzyo and R. A. Dahlgren eds., pp. 189 207. Elsevier, Amsterdam.
- Ogawa, T., Matsumoto, C., Takenaka, C., Tezuka, T. 2000. Effect of Ca on Al-induced activation of antioxidant enzymes in the needles of hinoki cypress (*Chamaecyparis obtusa*). J. For. Res. 5, 81 85.
- Okamoto, O. K., Pinto, E., Latorre, L. R., Bechara, E. J. H., Colepicolo, P. 2001. Antioxidant modulation in response to metal-induced oxidative stress in algal chloroplasts. arch. environ. Contam. Toxicol. 40, 18 24.
- **Ono, T. A., Rompel, A., Mino, H., Chiba, N. 2001.** Ca<sup>2+</sup> function in photosynthetic oxygen evolution studied by alkali metal cations substitution. Biophysical J. 81, 1831 1840.
- Pan, J. W., Zhu, M. Y., Chen, H. 2001. Aluminum-induced cell death in root-tip cells of barley. Env. Exp. Bot. 46, 71 79.
- Panda, S. K., Singha, L. B., Khan, M. H. 2003. Does aluminium phytotoxicity induce oxidative stress in greengram (*Vigna radiata*)?. Bulg. J. Plant Physiol. 29, 77 86.
- Papastefanou, C., Stoulos, S., Ioannidou, A., Manolopoulou, M. 2006. The application of phosphogypsum in agriculture and the radiological impact. J. Environ. Radioactiv. 89, 188 198.
- Pavan, M. A., Bingham, F. T., Peryea, F. J. 1984. Influence of calcium and magnesium salts on acid soil chemistry and calcium nutrition of apple. Soil Sci. Soc. America J. 51, 1526 1530.
- Peixoto, H. P., da Matta, F. M., da Matta, J. C. 2002. Responses of the photosynthetic apparatus to aluminum stress in two sorghum cultivars. J. Plant Nutr. 25, 821 832.
- Peregrina-Alonso, F., Santano-Arias, J., Ordónez-Fernández, R., González-Fernández, P., Espejo-Serrano, R. 2006. Agronomic implications of the supply of lime and gypsum by-products to palexerults from western Spain. Soil Sci. 171, 65 81.

- **Plieth, C. 2005.** Calcium: Just another regulator in the machinery of life?. Ann Bot-London. 96, 1-8.
- **Poschenrieder, C., Gunsé, B., Corrales, I., Barceló, J. 2008.** A glance into aluminum toxicity and resistance in plants. Sci. Total Environ. 400, 356 368.
- **Poovaiah, B. W., Glenn, G. M., Reddy, A. S. N. 1988.** Calcium and fruit softening: physiology and biochemistry. Horticultural Reviews. 10, 107 152.
- **Prior, R. L., Wu, X., Schaich, K. 2005.** Standardized methods for the determination of antioxidant capacity and phenolics in foods and dietary supplements. J. Agric. Food Chem. 53, 4290 4302.
- **Redente, E. F., Richards, J. L. 1997.** Effects of lime and fertilizer amendments on plant growth in smelter impacted soils in Montana. Arid Land Res. Manage. 11, 353 366.
- Reich, P. B., Oleksyn, J. Tjoelker, M. G. 1994. Relationship of aluminum and calcium to net CO<sub>2</sub> exchange among diverse scots pine provenances under pollution stress in Poland. Oecologia 97, 82 - 92.
- **Rengel, Z., Zhang, W. H. 2003.** Role of dynamics of intracellular calcium in aluminum-toxicity syndrome. New Phytol. 159, 295 314.
- **Rengel, Z. 1996.** Uptake of aluminium by plant cells. New Phytol. 134, 389 406.
- **Rengel, Z. 1992a.** Disturbance of cell Ca<sup>2+</sup> toxicity syndrome homeostasis as a primary trigger of Al. Plant Cell Environ. 15, 931 938.
- **Rengel, Z. 1992b.** Role of calcium in aluminum toxicity. New Phytol. 121, 499 513.
- **Reyes-Díaz, M., Alberdi, M., Mora, M.L. 2009.** Short-term aluminum stress differentially affects the photochemical efficiency of photosystem II in highbush blueberry genotypes. J. Amer. Soc. Hort. Sci. 134, 14 21.
- **Ritchey, K.D., Snuffer, J.D. 2002.** Limestone, gypsum, and magnesium oxide influence restoration of an abandoned Appalachian pasture. Agron. J. 94, 830 839.
- Ritchey, K.D., Feldhake, C.M., Clark, R.B., de Sousa, D.M.G. 1995. Improved water and nutrient uptake from subsurface layers of gypsum-amended soils. En D.L. Karlen et al. eds., Agricultural utilization of urban and

- industrial by-products. ASA Spec. Publ. 58. Am. Soc. of Agron., Madison, pp. 157-181.
- Rosenberg, W., Nierop, K. G. J., Knicker, H., de Jager, P. A., Kreutzer, K., Wei, T. 2003. Liming effects on the chemical composition of the organic surface layer of a mature Norway spruce stand (*Picea abies* [L.] Karst.). Soil Biol. Biochem. 35, 155 165.
- **Rout, G. R., Samantara, S., Das, P. 2001.** Aluminium toxicity in plants: a review. Agronomie 21, 3 21.
- **Ryan, P. R., Delhaize, E. 2010.** The convergent evolution of aluminium resistance in plants exploits a convenient currency. Funct. Plant Biol. 37, 275 284.
- **Ryan, P. R., Reid, R. J., Smith, F. A. 1997.** Direct evaluation of the Ca<sup>2+</sup>-displacement hypothesis for Al-toxicity. Plant Physiol. 113, 1351-1357.
- **Ryan, P. R., Kochian, L. V. 1993.** Interaction between aluminum toxicity and calcium uptake at the root apex in near-lsogenic lines of wheat (*Triticum aestivum* L.) differing in aluminum tolerance. Plant Physiol. 102, 975 982.
- Sahin, U., Oztas, T., Anapali, O. 2003. Effects of consecutive applications of gypsum in equal, increasing, and decreasing quantities on soil hydraulic conductivity of a saline-sodic soil. J. Plant Nutr. Soil Sci. 166, 621 624.
- Saigusa, M., and Toma, M. 1997. Mechanism of reduction of exchangeable aluminum by gypsum application. Soil Sci. Plant Nutr. 43, 343 349.
- Samac, D. A., Tesfaye, M. 2003. Plant improvement for tolerance to aluminum in acid soils—a review. Plant Cell Tiss. Org. 75, 189—207
- Sanders D., Pelloux, J., Brownlee, C., Harper, J. F. 2002. Calcium at the crossroad of signaling. Plant Cell 14, 401 407.
- **Sanderson, K. 2004.** Gypsum as an organic amendment in lowbush blueberry production. Sustainable Production Systems. Crops and Livestock Research Centre, Charlottetown, PE. 2004F-05E.
- Sanderson, K. R., Eaton, L. J. 2004. Gypsum An alternative to chemical fertilizers in lowbush blueberry production. Small Fruits Review 3, 57 71.

- Sanzonowicz, C., Smyth, T. J., Israel, D. W. 1998. Calcium alleviation of hydrogen and aluminum inhibition of soybean root extension from limed soil into acid subsurface solutions. J. Plant Nutr. 21, 785 804.
- **Scandalios, J. G. 2002.** The rise of ROS. Trends Biochem. Sci. 27, 483 486.
- Schaberg, P. G., Tilley, J. W., Hawley, G. J., Dehayes, D. H., Bailey, S. W. 2006. Associations of calcium and aluminum with the growth and health of sugar maple trees in Vermont. Forest Ecol. Manag. 223, 159 169.
- Schaberg, P. G., Dehayes, D. H., Hawley, G. J., Strimbeck, G. R., Cumming, J. R., Murakami, P. F., Borer, C. H. 2000. Acid mist and soil Ca and Al alter the mineral nutrition and physiology of red spruce. Tree Physiol. 20, 73-85.
- Schuman, G. E., Depuit, E. J., Roadifer, K. M. 1994. Plant responses to gypsum amendment of sodic bentonite mine soil. J. Range Manage. 47, 206 209.
- Scott, B. J., Ridley, A. M., Conyers, M. K. 2000. Management of soil acidity in long-term pastures of south-eastern Australia: a review. Aust. J. Exp. Agrl. 40, 1173 1198.
- Shainberg I, Summer ME, Miller WP, Farina MPW, Pavan MA, Fey MV. 1989. Use of gypsum on soils: A Review. Advances in Soils Science 13, 1-111.
- Shamshuddin, J., Che fauziah, I., Sharifuddin, H. A. H. 1991. Effects of limestone and gypsum application to a Malaysian Ultisol on soil solution composition and yields of maize and groundnut. Plant Soil 134.
- Shao, H. B, Chu, L. Y., Shao, M. A., Jaleel, C. A., Mi, H. M. 2008. Higher plant antioxidants and redox signaling under environmental stresses. C. R. Biologies 331, 433 441.
- Shukry, W. M., Khattab, H. K. I., El-Bassiouny, H. M. S. 2007. Physiological and biochemical studies on flax plant grew in calcareous soil amended with water hyacinth dry manure. J. Appl. Sci. Res. 3, 64 72.
- Silva, I. R., Ferrufino, A., Sanzonowicz, C., Smyth, T. J., Israel, D. W., Carter jr, T. E. 2005. Interactions between magnesium, calcium, and aluminum on soybean root elongation. R. Bras. Ci. Solo. 29, 747 754.

- Šimonovičová, M., Tamás, L., Huttová, J., Mistrík, I. 2004. Effect of aluminium on oxidative stress related enzymes activities in barley roots. Biol. Plantarum 48, 261 266.
- Smith, C. J., Peoples, M. B., Keerthisinghe, G., James, T. R., Garden, D. I., Tuomi, S. S. 1994. Effect of surface applications of lime, gypsum and phosphogypsum on the alleviating of surface and subsurface acidity in a soil under pasture. Aust. J. Soil Res. 32, 995 1008.
- **Soratto R. P., Crusciol C. A. C. 2008.** Atributos químicos do solo decorrentes da aplicação em superfície de calcário e gesso em sistema plantio direto recém-implantado. R. Bras. Ci. Solo. 32, 675 688.
- **Sparks, D. I. 2004.** Advances in agronomy. University of Chicago. USA, 440p.
- **Stahl, W., Sies, H. 2003.** Antioxidant activity of carotenoids. Molecular Aspects of Medicine. 24, 345 351.
- **Sumner, M. E. 1993.** Gypsum and acid soils: the world scene. Adv. Agron. 51, 1 32.
- Sumner, M. E., Shahandeh, H., Bouton, J., Hammel, J. 1986. Amelioration of an acid soil profile through deep liming and surface application of gypsum. Soil Sci. Soc. Am. J. 50, 1254 1258.
- **Takahashi, T., Nanzyo, M., Hiradate, S. 2007.** Aluminum status of synthetic Al-humic substance complexes and their influence on plant root growth. Soil Sci. Plant Nutr. 53, 115 124.
- **Takahashi, T., Ikeda, Y., Nakamura, H., Nanzyo, M. 2006a.** Efficiency of gypsum application to acid Andosols estimated using aluminum release rates and plant root growth. J. Soil Sci. Plant Nutr. 52, 584 592.
- **Takahashi, T., Ikeda, T., Fujita, K., Nanzyo, M. 2006b.** Effect of liming on organically complexed aluminum of nonallophanic Andosols from northeastern Japan. Geoderma 130, 26 34.
- **Takami, C., Takenaka, C., Tezuka, T. 2005.** Mitigation of aluminum toxicity by calcium and magnesium in japanese cedar (*Cryptomeria japonica*). J. For. Res. 10, 9 14.
- Takasu, E., Yamada, F., Shimada, N., Kumagai, N., Hirabayashi, T., Saigusa, M.. 2006a. Effect of phosphogypsum application on the chemical properties of Andosols, and the

- growth and Ca uptake of melon seedlings. Soil Sci. Plant Nutr. 52, 760 768.
- Takasu, E., Yamada, H., Shimada, N., Yoshida, Y., Maigusa, M. 2006b. Effect of phosphogypsum application on the growth and Ca uptake of komatsuna (*Brassica rapa* L.) ev. natsurakuten. Soil Sci. Plant Nutr. 52, 251 255.
- Tamás, L., Budíková, S., Huttová, J., Mistrík, I., Simonovicová, M., Siroka, B. 2005. Aluminum-induced cell death of barley-root border cells is correlated with peroxidase- and oxalate oxidase-mediated hydrogen peroxide production. Plant Cell Rep. 24, 189 194.
- Tang, Z., Lei, T., Yu, J., Shainberg, I., Mamedov, A. I., Ben-hur, M., Levy, G. J. 2006. Runoff and interrill erosion in sodic soils treated with dry PAM and phosphogypsum. Soil Sci. Soc. Am. J. 70, 679 690.
- **Terry, N., Huston, R. P. 1975.** Effects of calcium on the photosynthesis of intact leaves and isolated chloroplasts of sugar beets. Plant Physiol. 55, 923 927.
- **Tisdale, S. L., Nelson, W. L., Beaton, J. D. 1985.** Soil fertility and fertilizers. Mac Millan Publishing Company, New York, Fourth Edition, chapter 8, pp 329 339.
- Toma, M., Saigusa, M., Gafoku, N., Sumner, M. E. 2005. Effects of gypsum on amelioration of subsoil acidity in Andisols. JIFS 2, 69 71.
- **Toma, M., Sumner, M. E., Weeks, G., Saigusa, M. 1999.** Long-term effects of gypsum on crop yield and subsoil chemical properties. Soil Sci. Soc. Am. J. 39, 891 895.
- **Toma, M., Saigusa, M. 1997.** Effects of phosphogypsum on ameliorating strongly acid nonallophanic Andosols. Plant Soil 192, 49 55.
- Tuna, A. L., Kaya, C., Ashraf, M., Altunlu, H., Yokas, I., Yagmur, B. 2007. The effects of calcium sulphate on growth, membrane stability and nutrient uptake of tomato plants grown under salt stress. Environ. Exp. Bot. 59, 173 178.
- von Willert, F. J., Stehouwer, R. C. 2003. Compost, limestone, and gypsum effects on calcium and aluminum transport in acidic minespoil. Soil Sci. Soc. Am. J. 67, 778 - 786.

- Wang, J. P, Harsh, R., Guo-Ping, Z., Neville, M., Zhou, M. X. 2006. Aluminium tolerance in barley (*Hordeum vulgare* L.): physiological mechanisms, genetics and screening methods. J Zhejiang Univ. Science B. 7, 769 787.
- Watanabe, T., Osaki, M. 2002. Mechanisms of adaptation to high aluminum condition in native plant species growing in acid soils: A review. Commun. Soil Sci. Plant Anal. 33, 1247 1260.
- White, P., Broadley, M. R. 2003. Calcium in plants. Ann Bot-London. 92, 487 511.
- Yakimova, E. T., Kapchina-Toteva, V. M., Weltering, E. J. 2007. Signal transduction events in aluminum-induced cell death in tomato suspension cells. J. Plant Physiol. 164, 702 708.
- Yamamoto, Y., Kobayashi, Y., Devi, S. R., Rikiishi, S., Matsumoto, H. 2003. Oxidative stress triggered by aluminum in plant roots. Plant Soil 255, 239 243.
- Yamamoto, Y., Kobayashi, Y., Devi, S. R., Rikiishi, S., Matsumoto, H. 2002. Aluminum toxicity is associated with mitochondrial dysfunction and the production of reactive oxygen species in plant cells. Plant Physiol. 128, 63 72.
- **Yocum, C. F. 2008.** The calcium and chloride requirements of the  $O_2$  evolving complex. Coordin. Chem. Rev. 252, 296 305.
- Zhang, X. B., Peng liu, P., Yang, Y. S., and Gen-Di, X. 2007. Effect of Al in soil on photosynthesis and related morphological and physiological characteristics of two soybean genotypes. Botanical Studies 48, 435 444.
- **Zhang, W. H., Rengel, Z. 1999.** Aluminium induces an increase in cytoplasmic calcium in intact wheat root apical cells. Aust. J. Plant Physiol. 26, 401-409.
- Zheljazkov, V. D., Astatkie, T., Caldwell, C. D., Macleod, J., Grimmett, M. 2006. Compost, manure, and gypsum application to timothy/red clover forage. J. Environ. Qual. 35, 2410 2418.